Singapore and Israel's response to Covid-19

CINCADODE	
SINGAPURE	ISRAEL
91%	71%
88%	64%
58%	47%
348,330	2,830,161
854	8,725
144	936
	88% 58% 348,330 854

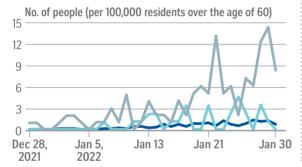
SITUATION IN ISRAEL

— Not vaccinated

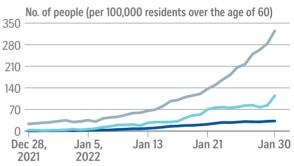
Vaccinated without validity (Two jabs with the last shot given more than 28 weeks ago.)

Vaccinated

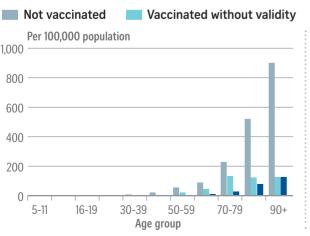
DIED DAILY



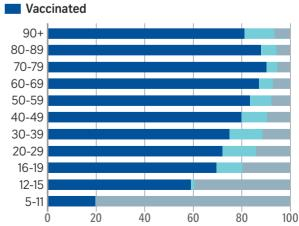
SEVERELY ILL



ACTIVE PATIENTS IMMUNISATION (SERIOUSLY ILL)



PERCENTAGE VACCINATION BY AGE GROUP



NOTE: Figures as at Jan 31.

Sources: SINGAPORE MINISTRY OF HEALTH, ISRAEL MINISTRY OF HEALTH STRAITS TIMES GRAPHICS