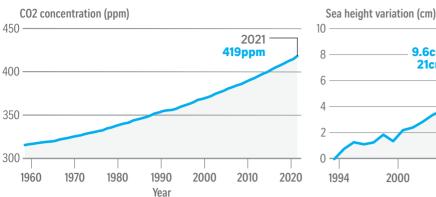
Fuelling the climate crisis

US President Joe Biden's climate summit aims to reset international climate diplomacy ahead of major UN talks in November. His mission is to prompt nations to up their game in switching away from fossil fuels and invest heavily in renewable energy and electric vehicles and public transportation. Time is not on his side with the earth's vital signs showing global warming gathering pace.

Sea levels

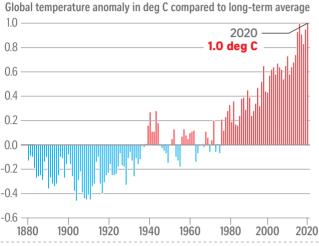
EARTH'S KEY VITAL SIGNS





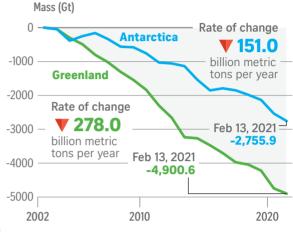
Year NOTE: Carbon dioxide levels today are higher than at any point in at least the past 800,000 years. And since the 18th-century, CO2 levels have increased 50 per cent from 280 parts per million (ppm)

History of global temperature since 1880



Ice sheet loss

2000



Oct 2020

2010

2020

9.6cm (since 1993)

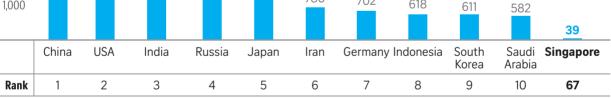
21cm (since 1880)

CLIMATE ACTION PLANS

10,175		1.5 deg C Paris agreement compatible (< 1.5 deg C WORLD)	2 deg C compatible (< 2 deg C WORLD)	Insufficent (< 3 deg C WORLD)	Highly insufficent (< 4 deg C WORLD)	Critically insufficent (4 deg C+ WORLD)
		Morocco	Bhutan	Australia	China	Argentina
		The Gambia	Costa Rica	Brazil	Indonesia	Russia
			Ethiopia	Canada	Japan	Saudi Arabia
			India	Chile	Singapore	Turkey
			Kenya	EU	South Africa	USA
			Philippines	Kazakhstan	South Korea	Ukraine
				Mexico	UAE	Vietnam
				New Zealand		
				Norway		
				Peru		
				Switzerland		
	5,2	85				
5,000						
4,000						
3,000		2,616				

1,000

2.000



780

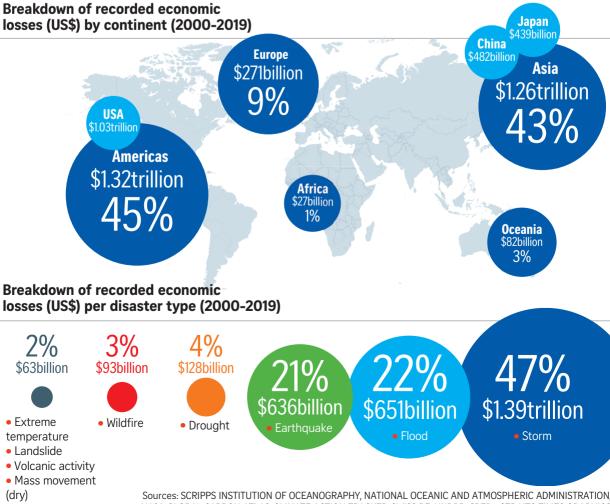
702

618

RISING COSTS OF CLIMATE-LINKED DISASTERS GLOBALLY

1,678

1,107



NASA; GLOBAL CARBON ATLAS, CLIMATE ACTION TRACKER, SWISS RE, UNDRR, CRED STRAITS TIMES GRAPHICS